# **Optical Encoders**

Series 62HS) High Torque



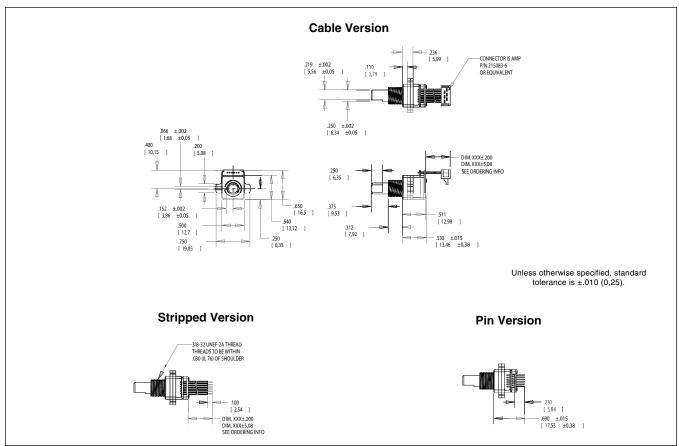
# FEATURES

- High Rotational Torque Provides
  Positive Tactile Feedback
- Optically Coupled for More than a Million Cycles
- Optional Integral Pushbutton
- Compatible with CMOS, TTL and HCMOS Logic
- Available in 8,12 and 16 Detent
  Positions
- Choice of Cable Length and Terminations

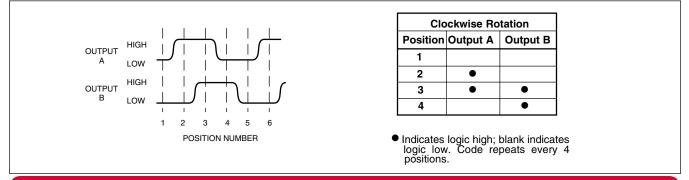


Avionics

## **DIMENSIONS** In inches (and millimeters)

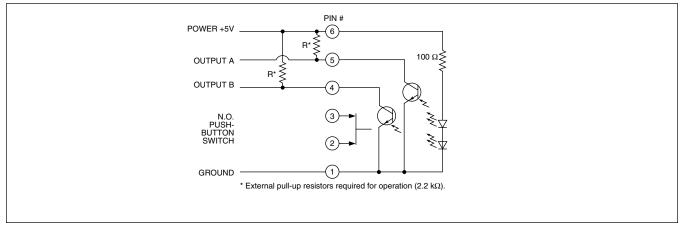


#### WAVEFORM AND TRUTH TABLE



561 Hillgrove Avenue • LaGrange, IL 60525 • Phone: 708.354.1040 • Fax: 708.354.2820 • www.grayhill.com

#### CIRCUITRY



## SPECIFICATIONS

#### **Pushbutton Switch Ratings**

Rating: at 5 Vdc, 10 mA, resistive Contact Resistance: less than 10 ohms (TTL or CMOS compatible) Pushbutton Life: 3 million actuations minimum Voltage Breakdown: 250 Vac between mutually insulated parts Contact Bounce: less than 4 mS at make and less than 10 mS at break Actuation Force: 1100 ±300g

#### **Encoder Ratings**

Coding: 2-bit quadrature coded output Operating Voltage: 5.0 ±.25 Vdc Supply Current: 30 mA maximum@5.0 Vdc Logic Output Characterisitics: Logic High: 3.0 Vdc minimum Logic Low: 1.0 Vdc maximum Mechanical Life: 1,000,000 cycles minimum (One cycle is a rotation through all positions and a full return)

Minimum Sink Current: 2.0 mA for 5 Vdc Power Consumption: 150mW maximum Output: open collector phototransistor Logic Rise and Fall: less than 30 mS max

# **Operating Torque:** 5.0 in-oz +/- 1.5 in-oz initial

Shaft Push Out Force: 45 lbs minimum Mounting Torque: 15 in-lbs maximum Terminal Strength: 15 lbs cable pull-out force minimum

Operating Speed: 100 RPM maximum

#### **Environmental Ratings**

**Operating Temperature Range:** -40°C to 85°C **Storage Temperature Range:** -55°C to 100°C **Vibration Resistance:** Harmonic motion with amplitude of 15G, within a varied 10 to 2000 Hz frequency for 12 hours

Mechanical Shock: Test 1: 100G, 6 mS, half sine, 12.3 ft/s; Test 2: 100G, 6 mS, sawtooth, 9.7 ft/s

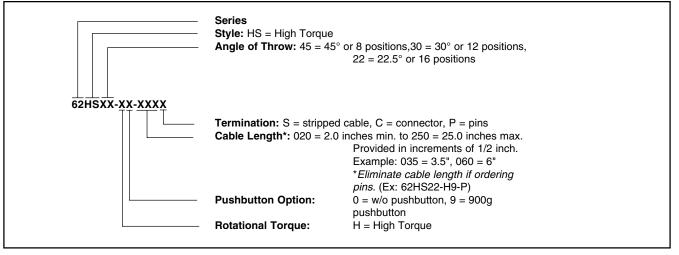
Relative Humidity: 90–95% at 40°C for 96 hours

#### **Materials and Finishes**

Code Housing: Reinforced thermoplastic Shaft: Stainless Steel Bushing: Zinc casting Shaft Retaining Ring: Stainless steel Detent Spring: Stainless steel Detent Ball: Stainless steel Detent Section: Hiloy 610 Printed Circuit Boards: NEMA grade FR-4 gold over nickel or palladium Terminals: Brass, tin-plated Mounting Hardware: One brass, nickel-plated nut and stainless steel lockwasher supplied with each switch. Nut is 0.094 inches thick by 0.562 inches across flats Rotor: Thermoplastic Pushbutton Dome: Stainless steel Phototransistor: Planar Silicon NPN Infrared Emitter: Gallium aluminum arsenide Flex Cable: 28 AWG, stranded/top coated wire, PVC coated on .050" centers (cabled version)

Header Pins: Brass, tin-plated Spacer: Hiloy 610 Shim: Stainless Steel Backplate/Strain Relief: Stainless steel

## **ORDERING INFORMATION**



561 Hillgrove Avenue • LaGrange, IL 60525 • Phone: 708.354.1040 • Fax: 708.354.2820 • www.grayhill.com

# **Mouser Electronics**

Authorized Distributor

Click to View Pricing, Inventory, Delivery & Lifecycle Information:

# Grayhill:

62HS22-H9-050S62HS22-H9-035C62HS30-H9-020C62HS22-H0-020C62HS30-H9-050S62HS22-H0-050S62HS22-H0-060S62HS22-H9-140S62HS22-H9-080C62HS22-H0-140S62HS22-H9-100S62HS22-H9-020C62HS22-H0-150S62HS22-H9-020S62HS45-H9-020C62HS22-H9-050C62HS30-H9-030C62HS30-H9-060C