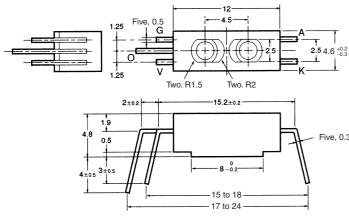
OMRON

Photomicrosensor (Reflective) EE-SY310/-SY410

Be sure to read *Precautions* on page 24.

Dimensions

Note: All units are in millimeters unless otherwise indicated.



Terminal No.	Name			
A	Anode			
К	Cathode			
V	Power supply (Vcc)			
0	Output (OUT)			
G	Ground (GND)			

Unless otherwise specified, the tolerances are as shown below.

Dimensions	Tolerance
3 mm max.	±0.2
$3 < mm \le 6$	±0.24
6 < mm ≤ 10	±0.29
$10 < mm \le 18$	±0.35
18 < mm ≤ 30	±0.42

Features

- Incorporates an IC chip with a built-in detector element and amplifier.
- Incorporates a detector element with a built-in temperature compensation circuit.
- Compact reflective model with a molded housing.
- A wide supply voltage range: 4.5 to 16 VDC
- Directly connects with C-MOS and TTL.
- Dark ON model (EE-SY310)
- Light ON model (EE-SY410)
- Recommended sensing distance = 5.0 mm

lte	Item		Rated value
Emitter	Forward current	I _F	50 mA (see note 1)
	Reverse voltage	V _R	4 V
	Pulse forward current	I _{FP}	1 A (see note 2)
Detector	Power supply voltage	V _{cc}	16 V
	Output voltage	V _{OUT}	28 V
	Output current	I _{OUT}	16 mA
	Permissible out- put dissipation	P _{OUT}	250 mW (see note 1)
Ambient tempera-	Operating	Topr	–40°C to 75°C
ture	Storage	Tstg	–40°C to 85°C
Soldering temperature		Tsol	260°C (see note 3)

Note: 1. Refer to the temperature rating chart if the ambient temperature exceeds 25°C.

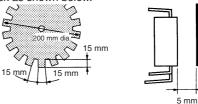
- 2. The pulse width is 10 μs maximum with a frequency of 100 Hz.
- 3. Complete soldering within 10 seconds.

■ Electrical and Optical Characteristics (Ta = 25°C)

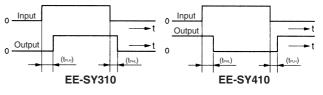
	Item	Symbol	Value	Condition	
Emitter	Forward voltage	V _F	1.2 V typ., 1.5 V max.	I _F = 20 mA	
	Reverse current	I _R	0.01 μA typ., 10 μA max.	$V_R = 4 V$	
	Peak emission wavelength	λ _P	920 nm typ.	I _F = 20 mA	
High-level output	Low-level output voltage	V _{OL}	0.12 V typ., 0.4 V max.	Vcc = 4.5 to 16 V, I_{OL} = 16 mA, without incident light (EE-SY310), with incident light (EE-SY410) (see notes 1 and 2)	
	High-level output voltage	V _{OH}	15 V min.	Vcc = 16 V, $R_L = 1 k\Omega$, with incident light (EE-SY310), without incident light (EE-SY410) (see notes 1 and 2)	
	Current consumption	I _{cc}	3.2 mA typ., 10 mA max.	Vcc = 16 V	
	Peak spectral sensitivity wavelength	λ_{P}	870 nm typ.	V _{CC} = 4.5 to 16 V	
LED current when output is OFF		I _{FT}	6 mA typ., 15 mA max.	V _{CC} = 4.5 to 16 V	
LED curre	nt when output is ON				
Hysteresis		ΔH	17% typ.	V _{CC} = 4.5 to 16 V	
Response	frequency	f	50 Hz min.	$V_{CC} = 4.5$ to 16 V, $I_F = 15$ mA, $I_{OL} = 16$ mA	
Response	delay time	t _{PLH} (t _{PHL})	3 μs typ.	V_{CC} = 4.5 to 16 V, I_F = 15 mA, I_{OL} = 16 mA	
Response	delay time	t _{PHL} (t _{PLH})	20 μs typ.	V_{CC} = 4.5 to 16 V, I_F = 15 mA, I_{OL} = 16 mA	

OMRON

- Note: 1. With incident light" denotes the condition whereby the light reflected by white paper with a reflection factor of 90% at a sensing distance of 5 mm is received by the photo IC when the forward current (I_F) of the LED is 20 mA.
 - 2. Sensing object: White paper with a reflection factor of 90% at a sensing distance of 5 mm.
 - Hysteresis denotes the difference in forward LED current value, expressed in percentage, calculated from the respective forward LED currents when the photo IC is turned from ON to OFF and when the photo IC is turned from OFF to ON.
- 4. The value of the response frequency is measured by rotating the disk as shown below.

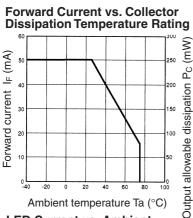


The following illustrations show the definition of response delay time. The value in the parentheses applies to the EE-SY410.

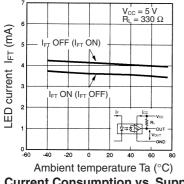


Engineering Data

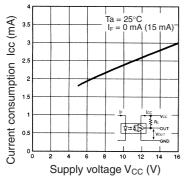
Note: The values in the parentheses apply to the EE-SY410.

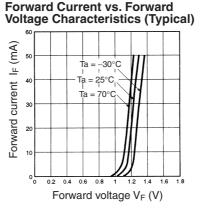


LED Current vs. Ambient Temperature Characteristics (Typical)

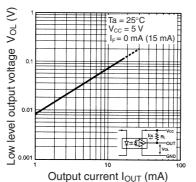


Current Consumption vs. Supply Voltage (Typical)

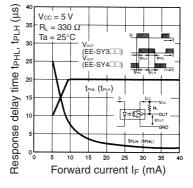




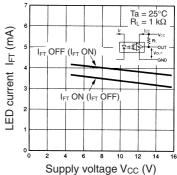
Low-level Output Voltage vs. Output Current (Typical)



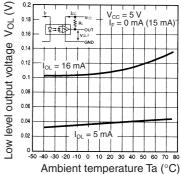
Response Delay Time vs. Forward Current (Typical)



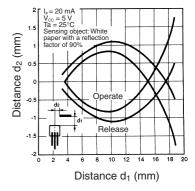
LED Current vs. Supply Voltage (Typical)



Low-level Output Voltage vs. Ambient Temperature Characteristics (Typical)



Sensing Position Characteristics (Typical)



EE-SY310/-SY410 Photomicrosensor (Reflective)

Mouser Electronics

Authorized Distributor

Click to View Pricing, Inventory, Delivery & Lifecycle Information:

Omron: EE-SY410 EE-SY310